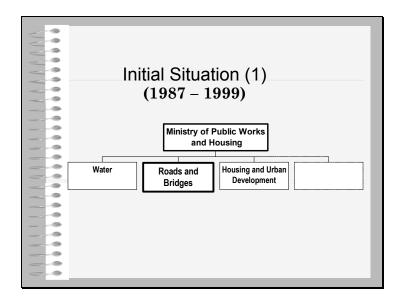
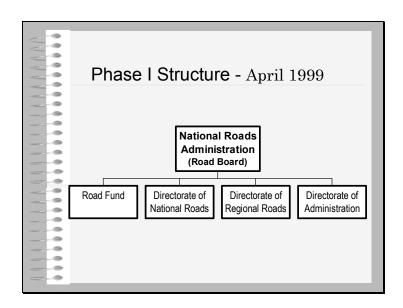
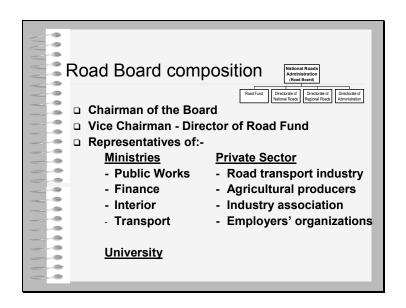
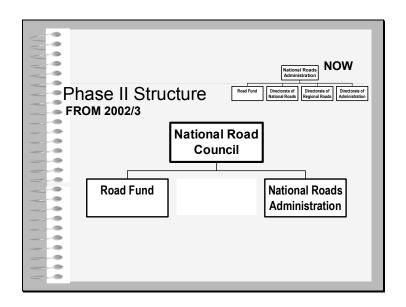
### Update of Performance Indicators in Mozambique, by Atanásio Mugunhe



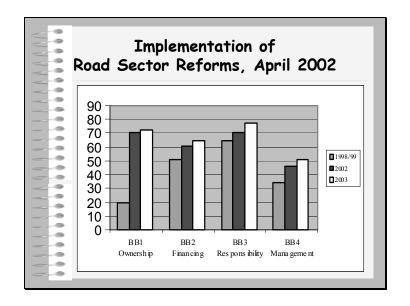


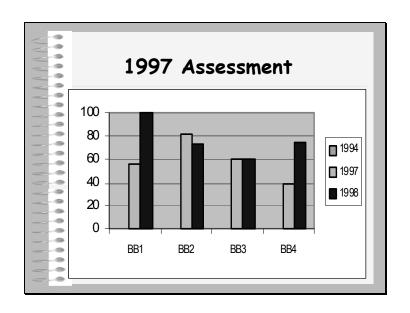


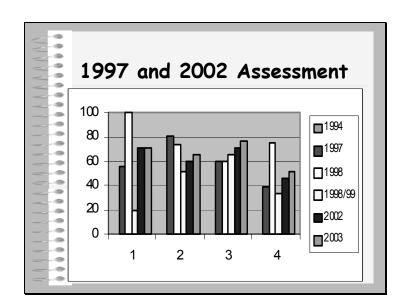


## The Survey seeks to Assess

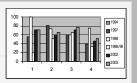
- Implementation of Road Sector Reforms
  - RMI Principles 4BB
    - · BB1 Ownership
    - · BB2 Financing
    - · BB3 Responsibility
    - · BB4 Management
  - Basis of Questionnaire





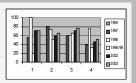






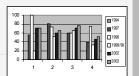
- · Ownership
  - Significant Progress from 20 to 71
  - The Progress of 1997 will not be achieved;

# Implementation of RS Reforms



- Financing
  - -Increase from 51 to 61 and 65 expected next year.
  - 1997 Survey; Scores were higher
  - No adjustment of fuel levy and devaluation of Metical by more than 60%

# Implementation of RS Reforms



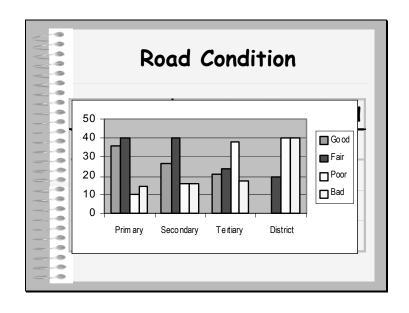
- · Responsibility
  - Progress has continued from 60% level in 1997 report to 65% 3y ago to a present of 71%. 77% expected next year
- · Management
  - Progress has stagnated 39 % since 1997
  - Expected to be 50% next year

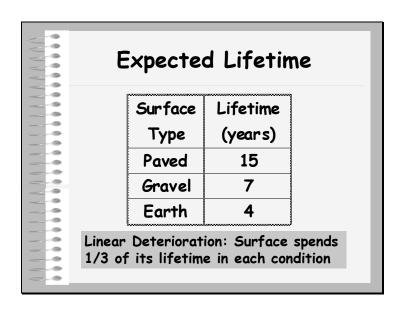
### The Survey seeks to Assess

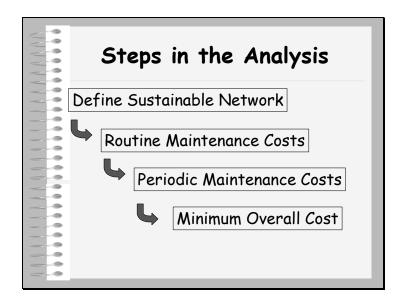
### Impact of Road Sector Reforms

- Roads Economic Decision Model
- Analyses of the Sustainability of the the existing road network and the Development Scenario

Ro	Road Classification					
	Paved	Gravel	Earth	Total		
Primary	3.066,0	604,0	533,0	4.203,0		
Secondary	1.968,0	2.775,0	3.074,0	7.817,0		
Tertiony	639,0	3.711,0	8.730,0	13.080,0		
District			26.000,0	26.000,0		
Total	5.673,0	7.090,0	38.337,0	51.100,0		







Network Size				
	Total Present	Development		
	Network (km)	Scenario (km)		
Primary	4,203.0	4,203.		
Secondary	7,817.0	7,738.		
Tertiary	13,080.0	13,080.		
District	26,000.0	26,000.		
Total	51,100.0	51,021.		

9 9 9	Maintenance Costs					
9 9 9	Present ne	twork -	- 1000 L	JSD		
3		Routine	Periodic			
	District	4.680,0	20.290,4			
9	Tertiary	4.091,4	25.778,1			
-	Secondary	3.983,7	39.684,9			
-	Primary	4.575,9	44.724,2			
3	Total	17.331,0	130.477,6			

### Maintenance Costs

Development network - 1000 USD

	Routine	Periodic
District	7,800.0	25,350.0
Tertiary	4,929.5	31,578.6
Secondary	4,751.6	50,033.6
Primary	5,320.8	57,685.0
Total	22,801.9	164,647.2

# Conclusions (1)

- Sustaining condition of present network in 2002
  - Routine maintenance: 30 mUSD
  - Reinvestment: 130 mUSD
  - Increase fuel levy to 0.20 USD per litre

# Optimal Solutions (1)

- · Earth Roads
  - <5 vpd, leave in bad condition
  - <15 vpd, 50% poor, 50% fair
  - >30 vpd, maintain in 100% good
- · Gravel Roads
  - <15 vpd, leave in bad condition
  - ->25 vpd, maintain in good condition

# Optimal Solutions (2)

- · Paved Roads
  - <100 vpd, maintain in good condition</p>
  - Periodic maintenance when they fall to fair condition

## Conclusions (2)

- · 'Development Scenario' Network
  - Roads kept in Good and Fair conditions when traffic levels allow

9999999

- -Funding level: 190 mUSD per year
- Increase of 0.08 USD per litre in fuel levy

